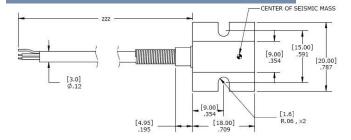


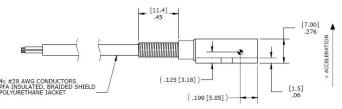


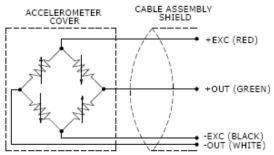




DIMENSIONS







MODEL 1207F ACCELEROMETER

SPECIFICATIONS

- MEMS DC Response
- Durable Cable
- Low Cost
- Reliable Performance

The Model 1207F accelerometer is a small, compact uniaxial device designed for vehicle impact and road testing. Its mechanical overload stops provide high shock protection in rugged applications. Featuring ranges from 50g to 1000g and frequency response to 3000 Hz, this sensor is easily mounted in hard to get places on vehicles under test.

FEATURES

- MEMS Sensing Element
- ±50g to ±1000g Dynamic Range
- 2-10 VDC Excitation
- 0 to 50°C Temperature Compensation
- ±40 mV Zero Acceleration Output
- Rugged Strain Relief
- Mechanical Overload Stops

APPLICATIONS

- Crash Testing
- Impact testing
- Off-Road Testing
- Road Testing

PERFORMANCE SPECIFICATIONS

All values are typical at ± 24 °C, 80Hz and 10Vdc excitation unless otherwise stated. Measurement Specialties reserves the right to update and change these specifications without notice.

Parame	eters
--------	-------

. a. a						
DYNAMIC						Notes
Range (g)	±50	±100	±200	±500	±1000	
Sensitivity (mV/g) 1	2	0.9	0.7	0.4	0.15	@10Vdc Excitation
Frequency Response (Hz)	0-800	0-1500	0-1800	0-2700	0-4000	±1dB
Phase Response	0-300	0-500	0-500	0-1000	0-2000	<±5°
Natural Frequency (Hz)	2000	3000	4000	6000	7000	
Non-Linearity (%FSO)	±1	±1	±1	±1	±1	
Transverse Sensitivity (%)	<3	<3	<3	<3	<3	
Damping Ratio	0.6	0.6	0.6	0.3	0.1	
Shock Limit (g)	5000	5000	5000	5000	5000	

ELECTRICAL

Zero Acceleration Output (mV) ± 40 Differential Excitation Voltage (Vdc) 2 to 10 Input Resistance (Ω) 2400-5000 Output Resistance (Ω) 2400-5000 Insulation Resistance (Ω) >100 @50Vdc Residual Noise (μ V RMS) 10 Maximum

Isolated from Mounting Surface

Ground Isolation ENVIRONMENTAL

Thermal Zero Shift (%FSO/°C) ±0.05
Thermal Sensitivity Shift (%/°C) -0.20 ±0.05
Operating Temperature (°C) -40 to +100
Compensated Temperature (°C) -20 to +85
Storage Temperature (°C) -40 to +100
Humidity Epoxy Sealed, IP65

PHYSICAL

Case Material Anodized Aluminum

Cable PFA Insulated Leads, Braided Shield, Polyurethane Jacket

Weight (grams) 3.0

Mounting 2x #4 or M3 Screws
Mounting Torque 4.0 lb-in (0.5 N-m)

Calibration supplied: CS-FREQ-0100 NIST Traceable Amplitude Calibration from 20Hz to ±1dB Frequency Response Limit

Supplied accessories: 2x #4-40 (1/4" length) Socket Head Cap Screw and Washer

Optional accessories: 121 Three Channel DC Differential Amplifier

140A Auto-zero Inline Amplifier

The information in this sheet has been carefully reviewed and is believed to be accurate; however, no responsibility is assumed for inaccuracies. Furthermore, this information does not convey to the purchaser of such devices any license under the patent rights to the manufacturer. Measurement Specialties, Inc. reserves the right to make changes without further notice to any product herein. Measurement Specialties, Inc. makes no warranty, representation or guarantee regarding the suitability of its product for any particular purpose, nor does Measurement Specialties, Inc. assume any liability arising out of the application or use of any product or circuit and specifically disclaims any and all liability, including without limitation consequential or incidental damages. Typical parameters can and do vary in different applications. All operating parameters must be validated for each customer application by customer's technical experts. Measurement Specialties, Inc. does not convey any license under its patent rights nor the rights of others.

¹ Output is ratiometric to excitation voltage

ORDERING INFORMATION

PART NUMBERING Model Number+Range+Cable Length

1207F-XXXX-ZZZ

I I____Cable (360 is 360 inches)
I Range (0050 is 50g)

Example: 1207F-0050-360

Model 1207F, 50g, 360" (30ft) Cable

NORTH AMERICA

Measurement Specialties, Inc., a TE Connectivity Company 1000 Lucas Way Hampton, VA 23666 Sales and Customer Service Tel: +1-800-745-8008 or +1-757-766-1500 Fax: +1-757-766-4297 t&m@meas-spec.com

EUROPE

MEAS France SAS a TE Connectivity Company 26 Rue des Dames F78340 Les Clayes-sous-Bois France Sales and Customer Service Tel: +33 (0) 1 79 33 00 Fax: +33(0)1 34 81 03 59 t&m@meas-spec.com

ASIA

Measurement Specialties (China), Ltd., a TE Connectivity Company No. 26 Langshan Road Shenzhen High-Tech Park (North) Nanshan District, Shenzhen 518057 China Sales and Customer Service Tel: +86 755 3330 5088 Fax: +86 755 3330 5099 t&m@meas-spec.com

TE.com/sensorsolutions

 $\label{eq:measurement} \mbox{Measurement Specialties, Inc., a TE Connectivity company.}$

Measurement Specialties, TE Connectivity, TE Connectivity (logo) and EVERY CONNECTION COUNTS are trademarks. All other logos, products and/or company names referred to herein might be trademarks of their respective owners.

The information given herein, including drawings, illustrations and schematics which are intended for illustration purposes only, is believed to be reliable. However, TE Connectivity makes no warranties as to its accuracy or completeness and disclaims any liability in connection with its use. TE Connectivity's obligations shall only be as set forth in TE Connectivity's Standard Terms and Conditions of Sale for this product and in no case will TE Connectivity be liable for any incidental, indirect or consequential damages arising out of the sale, resale, use or misuse of the product. Users of TE Connectivity products should make their own evaluation to determine the suitability of each such product for the specific application.

© 2015 TE Connectivity Ltd. family of companies All Rights Reserved.